

What does a Vascular Surgeon do and why is it AWESOME!

VSIG Live, March 25, 2021

Chelsea A. Dorsey MD, RPVI

Assistant Professor of Surgery

Director, Preclinical Advising

Disclosures

• None



What is a Vascular Surgeon?

- We work on all of the blood vessels (arteries and veins) in the body except the heart and in the brain
- We work on the structures that all other surgeons are trying to avoid
- We are not...
 - » Interventional Cardiologists
 - » Interventional Radiologists
 - » Cardiac Surgeons

UChicago Medicine

Why are we so AWESOME?

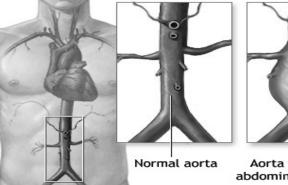
- VARIETY!
- Longitudinal care of patients
- We embrace innovation and technology
- The chance to care for vulnerable populations and have an impact
- Demand is likely to remain high over the coming years
- Great opportunities for career development
- More women are entering the field



- Abdominal aortic aneurysms
- Carotid stenosis
- Peripheral arterial disease
- Varicose Veins/Venous insufficiency
- Hemodialysis access creation and preservation
- Deep vein thrombosis



- Abdominal aortic aneurysms
- Carotid stenosis
- Peripheral arterial disease
- Varicose Veins/Venous insufficiency
- Hemodialysis access creation and preservation
- Deep vein thrombosis

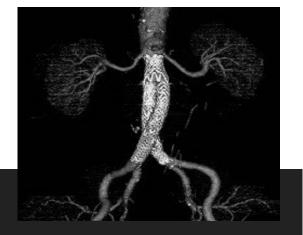




Aorta with large abdominal aneurysm

*ADAM.








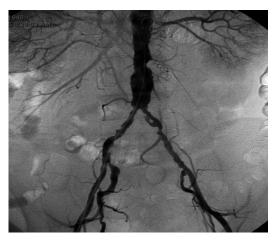
- Abdominal aortic aneurysms
- Carotid stenosis
- Peripheral arterial disease
- Varicose Veins/Venous insufficiency
- Hemodialysis access creation and preservation
- Deep vein thrombosis







- Abdominal aortic aneurysms
- Carotid stenosis
- Peripheral arterial disease
- Varicose Veins/Venous insufficiency
- Hemodialysis access creation and preservation
- Deep vein thrombosis



Graft

Anterior tibial artery

© He

Common femoral

artery Graft

Blockage





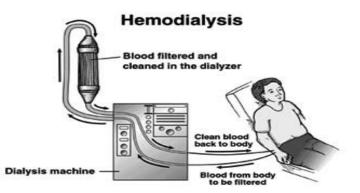
- Abdominal aortic aneurysms
- Carotid stenosis
- Peripheral arterial disease
- Varicose Veins/Venous insufficiency
- Hemodialysis access creation and preservation
- Deep vein thrombosis



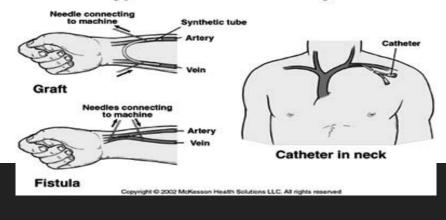




- Abdominal aortic aneurysms
- Carotid stenosis
- Peripheral arterial disease
- Varicose Veins/Venous insufficiency
- Hemodialysis access creation and preservation
- Deep vein thrombosis

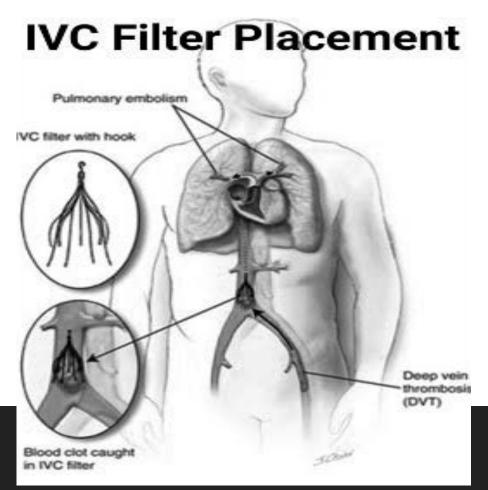


Types of Access for Dialysis





- Abdominal aortic aneurysms
- Carotid stenosis
- Peripheral arterial disease
- Varicose Veins/Venous insufficiency
- Hemodialysis access creation and preservation
- Deep vein thrombosis





Do you just operate all day?? NOPE



Department of Surgery

Thank you!

Feel free to contact me if you want to learn more...

cdorsey@surgery.bsd.uchicago.edu





AT THE FOREFRONT UChicago Medicine